ATC730, DIESEL GENSET

Powered by Cummins Engine 50Hz, 380V, 1500RPM



ISO 9001 : 2008 ISO 14001 : 2004

STANDARD SPECIFICATION

Voltage Regulation

Voltage regulation maintained within ±0.5%

- Between 0.8 and 1.0 lagging and unity
- From no load to full load
- At speed droop variation up to 4.5%

Frequency Adjustable Ratio

 Change load from 0-100%, within 1.0% (electric speed regulator), within 4.5% (mechanical speed regulator)

Frequency Undulation

- Load from 0-100%, Frequency undulation within 0.25%
- No load wire volts max undulation ratio within 1.8%
- Three phrase balanced load in the order of 5%

Effect factor of telecom

- TIF better than 50
- THF to BS4999 Part 40 better than 2%

Electromagnetism

In compliance with BS800 and VDE levels G and N

General Features

- · Heavy-duty industrial diesel engine
- Brushless synchronous alternators: four-pole construction, dynamically balanced
- Prototype tested and production tested
- Gen-set accepts rated load in one step
- Operation & Maintenance manual
- Special Integrated Steel Base tank and sprayed overall in gloss enamel paint
- Canopy Color: white, yellow, Green
- Optional weather-proof and sound attenuated enclosures available
- Full range of accessories and options available
- · Battery Rack and batteries
- · Manufactured in an ISO-9001 certified facility
- Backed by a world wide network of parts and service center

CRITERION

ISO 9001:2000、ISO3046、ISO8528 BS4999 BS5000PT99、BS5514、AS1359, IEC34 UTE5100 VDE0530、CSA A22.2, CEMA, NEA



Genset model	ATC730
Power Output (PRP)	584KW
	730KVA
Power Output (ESP)	642.4KW
	803KVA
Engine Model	KTA38-G2 / VTA28G6
Alternator	EUROPEAN TYPE
Canopy Type	ISO730

- Available in the following voltages: 440/254-415/240V-400/230V-380/220V -220/127V -200/115V.
- 2. ESP: Standby Power-Standby duty operation under variable, without overload.
- 3. PRP: Prime Power-Continuous duty operation, under variable load 24/24-h-10% overload permissible 1 hour/12hours.
- 4. This generator works normally at 55° C with derating.



ISO 14001: 2004

ATC750, DIESEL GENSET

Cummins Engine

Designed with Safety in Mind

The fully GMSC Range generator set powered by the Cummins engines which manufacturing in USA & UK Cummins water cooled Diesel engine, oil and fuel filter fitted, water separator, Lube-oil drain valve fitted.

GENSET SPECIFICATION

Cast Iron Skirted Block: With main bearing supports between each Cylinder, for maximum strength and rigidity, low weight, and optimum crank shaft support.

Compact Size: For ease of installation and easy access for routine maintenance.

Direct Fuel Injection System: With high swirl intake ports for thorough mixing of air and fuel to provide low fuel consumption.

Forged Steel, I-Beam Cross Section Connecting Rods:

With angle split cap-to-rod interface and cap screw attachment For maximum structural strength and ease of service.

Starting: 24 volt negative earth. battery charging alternator 35 amp on engine. Cranking current 640 amps at 0 °c.

Fuel System

24 volt fail safe actuator. Spin-on paper element fuel filters with Bosch fuel pump injection system with integral Electronic governor. Dual flexible fuel lines And connectors. Standard fuel water separator.

Turbocharger: Holset exhaust gas driven turbocharger mounted at top of engine. Turbocharging provides increased power, improved fuel economy, altitude compensation, and lower smoke and noise levels.

www.atgenerators.com

Filters.

Air cleaner with dry element and restriction indicator. Spin full flow lube oil filter.

Cooling

Oil cooler, Drain Tap

GENSET SPECIFICATION

Engine Model		KTA38-G2 / VTA28G6
Туре		12-cylinder diesel engine
Apiration		Turbocharged And Air- Air Aftercooled
Bore x Stroke	mm	159 x 159
Compress the ratio		15.5:1
Engine Speed	rpm	1500
Continuous Rated Output /kw		642.4
Oil Capacity	L	N/A
Coolant Capacity	L	120
Starting System		Electric - 24 volt DC
Displacement	L	37.8
Lubricant	L	135
Battery Voltage /Capacity		24VDC/100A/190
Governing Type		Electrical

Exhaust System Exhaust Gas Flow

Exhaust Gas Flow	m³/h	7732
Exhaust Temperature	°c	521
Fuel System		
Fuel Consumption 100%	L/hr	140
Fuel Consumption 75%	L/hr	104
Fuel Consumption 50%	L/hr	73

Sharjah – Saif Zone (A2-018) Tel: +971-6-557 0560 Fax: +971 6 557 0935 Mob.: +971 55 772 1133 Jebel Ali – Free Zone (MO-0504) Tel: +971 4 881 0444 Fax: +971 4 881 0446 www.atgenerators.com

AC ALTERNATOR

9001:2008

EUROPEAN TYPE GENERATOR END

EUROPEAN TYPE has a long history of producing high-quality reliable products for the power generation market. Their portfolio of high quality generator ends is recognized as an industry standard.

Alternator Technical Data

European Type AC alternator

- Brushless, self exciting
- Class 'H' insulation
- Standard degree of protection is IP23
- Self regulating
- With fan cooling
- Resist humid grease
- AC excitation, rotating rectification tube
- Stator grease insulation covered
- Rotator and excitation high polymer, Resist the corruption of oil and acid.
- Rotator balance is in accordance with BS5625 standard 12.5
- High-quality lubrication sealed long-time bearing
- Rotator silicon steel close tight

A.T.GENERATORS www.atgenerators.com

Alternator Technical Data

Generator Frame	18/22	
Exciter	Brushless	
Cooling Fan	Cast alloy aluminum	
Bearing	Single, double shielded	
Windings	100% copper	
Connection Type	Reconnectable	
Insulation Type	Class H	
Pitch	2/3	
Amortisseur Winding	Full	
Voltage Regulator	AS440 / R448	
Voltage Regulation NL - FL	± 1.5%	
Underspeed Protection	Standard	
Overexcitation Protection	IP23	
Standards	NEMA, IEC, IEEE, CSA, BS	
Phase Sequence	A(U), B(V), C(W)	
TIF (1960 Weightings)	<50	
Excitation System	PMG - optional	

CONTROL PANELS

DEEPSEA ELCTRONICS CONTROL PANEL DSE-7320 / 7420

The Model 7320 / 7420 is an **Automatic**

Engine Control Module which has been designed to allow the OEM to meet demand for increased capability within the industry. The module has been designed to automatically start and stop the engine, indicating the operational status and fault conditions, shutting down the engine and indicating the engine failure by means of a graphical LCD display and a flashing LED on the front panel. Selected operational timers and alarms can be adjusted by the customer.

Configuration of the module can be carried out manually utilising the front panel editor, or alternatively by PC, using the 7320 / 7420 software. Operation of the module is via pushbuttons mounted on the front panel with STOP, AUTO and MANUAL modes.

A further pushbutton provides an LCD DISPLAY SCROLL function to view the instrumentation.

Multiple alarm channels

- Under/Over speed
- Charge alternator failure
- Emergency stop
- Low oil pressure
- ► High engine temperature
- > Fail to start
- Fail to come to rest
- Loss of speed sensing signal

Digital Inputs

- Emergency Stop A N/C DC positive input
- ▶ 5 fully configurable warning or shutdown inputs.

Metering

Generator Volts L1-N, L2-N, L3-N
Generator Volts L1-L2, L2-L3, L3-L1
Generator Amps L1,L2, L3
Generator Frequency Hz
Engine Speed RPM
Engine Oil Pressure (PSI & Bar)
Engine Temperature (°C & °F)
Plant Battery Volts
Engine Hours Run

FEATURES

- ► Micro-processor based design
- Fully PC or front panel configuration
- ► Automatic engine starting & stopping
- Automatic shutdown on fault condition
- Custom graphical icon type display
- Provides engine and generator instrum

entation

Provide s engine alarms and status informat

ion
LED &
LCD
alarm
indication

Compat ible with

5200, 5300 and 5500 series modules for easy upgrade path.

Control Panel By:





ISO 9001:2008 ISO 14001: 2004

A.T.GENERATORS www.atgenerators.com

► Protection for Alarm Module &

► Enclosures or Soundproof Canopy

► Manual Sump Oil Drain Pump

► Circuit Breaker MCCB & ACB

► Engine/Alternator Heaters

OPTIONAL FEATURES

- Low fuel level alarm shutdown
- ► Automatic Fuel Filling System
- ► Engine Oil Heater
- ► Remote Radiator
- ► Charge Voltmeter
- ▶ Charge Ammeter
- ➤ Critical Silencer
- **PMG**
- ► Tool Kit
- ▶ Residential Silencer
- ► Auto Transfer Switch (ATS)
- ► Earth Fault Relay
- ➤ Remote Monitor Interface
- ► Protection for Alarm Module & Auxiliary Relay
- ► Parallel Control Panel
- ► Circuit Breaker MCCB & ACB
- ► Remote Control Panel









► Packing-Export Box

277/480V,3 Phase 254/440V,3 Phase

Auxiliary Relay

▶ Trailer

► And More

► Mains auto-charger

240/416V,3 Phase

230/400V,3 Phase

220/380V,3 Phase

127/220V,3 Phase

115/200V,3 Phase

110/190V,3 Phase






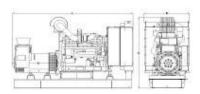
DSE-550 Parallel Control Panel system

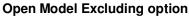


DSE-7320 Remote Control Panel



DIMENSIONS

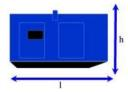




Overall size (L*W*h), mm: 4250*2060*2482 Weight (kg):6211







Enclosure Unit

Overall size (L*W*h), mm: 6060*2440*2600 Weight (kg):6211+2300

In line with our policy of continuous product development, we reserve the right to change specification without notice.

Sharjah – Saif Zone (A2-018) Tel: +971-6-557 0560 Fax: +971-6-557 0935 Mob.: +971 55 772 1133, Jebel Ali – Free Zone (MO-0504) Tel: +971 4 881 0444 Fax: +971 4 881 0446

www.atgenerators.com